







Upgrade to an Overhead Garage Door

RESIDENTIAL GARAGE DOOR

LIMITED TO 4.5-HOUR RADIUS FROM MOUNT AIRY, NC. Constructed of top quality materials, highy detailed raised panels, deep woodgrain texture, and two-coat prefinished paint system all combine to enhance the beauty of your garage from Custom Built Structures, Inc.

All doors must have 2' of clearance! Frame Out Charge Required. Must be on Mayberry Overhead Doors order form. Installed 2 weeks after building installation.

PREMIER STEEL BUILDING CHOICE





Website: CustomBuiltStructures.com



877-552-7020

24 GAUGE RESIDENTIAL NON-INSULATED GARAGE DOOR 8x7 \$960 each 8x8 \$1,085 each 9x7 \$980 each \$1,135 each 9x8 10x7 \$1,150 each \$1,270 each 10x8 12x7 \$1,360 each 12x8 \$1,600 each 16x7 \$1,745 each 16x8 \$2,150 each

Add Glass

Add Inserts

TAN

24 GAUGE RESIDENTIAL VINYL Back insulated garage door				
8x7	\$1,110 each			
8x8	\$1,235 each			
9x7	\$1,185 each			
9x8	\$1,335 each			
10x7	\$1,315 each			
10x8	\$1,500 each			
12x7	\$1,665 each			
12x8	\$1,950 each			
16x7	\$2,425 each			
16x8	\$2,625 each			

\$100 each

\$45 each

VINYL BACK INSULATED, NO GLASS, BRACKET MOUNT				
10x10	\$2,200 each			
12x10	\$3,025 each			
12x12	\$3,510 each			
14x12	\$4,175 each			
14x14	\$5,050 each			

NON-INSULATED, NO GLASS, BRACKET MOUNT			
10x10	\$1,850 each		
12x10	\$2,480 each		
12x12	\$2,855 each		
14x12	\$3,415 each		
14x14	\$4,160 each		





MOTORS					
STYLE	7' Door	8' Door	10' Door		
8165 Contractor series Liftmaster Chain drive Motor comes with safety sensors, Wall station, one remote, Wi-Fi Connectivity		\$610	\$665		
8450 Belt drive premium series Motor Motor comes with safety sensors, wall station, two remotes, Wi-Fi Connectivity	\$720	\$780	\$845		
Jackshaft Motor		Doors 10' or Taller			
Motor comes with safety sensors, Automatic Lock, Backup battery, Keypad, wall station, two remotes and Wi-Fi connectivity	\$1,000				





ADD-ON OPTIONS

Outside Keypad

Remotes

\$200 per door

\$75 per door



COLOR P	COLOR PRICING		
TAN, SANDSTONE, ALMOND	\$200		
WHITE, BROWN, GRAY	\$300		
BLACK, WALNUT, OAK, DRIFTWOOD	Call for Pricing 877-552-7020		



STOCKBRIDGE

PRAIRIE

510 511 INSULATED



Traditional Raised Panel 25 Gauge

RAISED PANELS



Traditional Raised Panel

Constructed of top quality materials, highly detailed raised panel, deep woodgrain texture, and two coat prefinished paint system all combine to enhance the beauty of your home.

- 25 gauge steel
- 1.0 mil paint with 3 color options
- 8 window options
- R-value 6.85 *511 Feature
- Vinyl interior skin *511 Feature

↑ WHITE



RAISED PANELS

FEATURES



25 GAUGE STEEL

Hot dipped galvanized steel construction with hemmed inside return rail provides superior strength and durability.



ROLLED SAFETY EDGES ON SECTION JOINTS

Eliminates sharp edges, and provides extra strength.



19 GAUGE HOT DIPPED GALVANIZED STILES

Heavy duty metal stiles give strong rigid support for all hinges, rollers, and operator attachment.



STILES ATTACHED WITH RIVETS

Provides superior strength when compared to common sheet metal joining methods.



TONGUE AND GROOVE MEETING RAILS

For superior strength and better sealing against wind, rain, and



RIGID ALUMINUM RETAINER WITH WEATHERSTRIP

Provides added strength while securing replaceable U-type bottom astragal weatherstrip to help keep the elements out.



R-VALUE 6.85

Enhances your home's energy savings, makes your door operation quieter, and reduces exterior noise in your garage.



HIGH IMPACT PLASTIC BACK COVER

Protects the insulation, and enhances the interior look of your garage door. *511 Feature



CFC FREE EXPANDED POLYSTYRENE


Environmentally friendly insulation that will not degrade with vibration or time. *511 Feature

WINDOW GLASS OPTIONS

See website for glass options

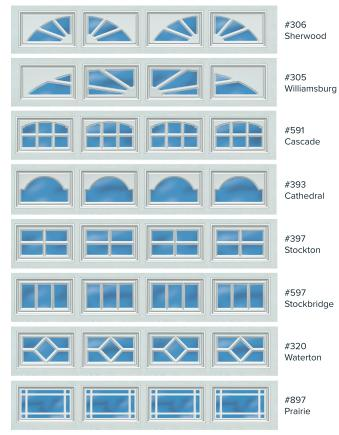
SIZE OPTIONS

WIDTHS:



HEIGHTS: 6'6", 6'9", 7'0", 7'6", 7'9", 8'0"

WINDOW OPTIONS



*Not all glazing options may be available from all distributors. No glazing on 18" sections.

PAINT LAYERS

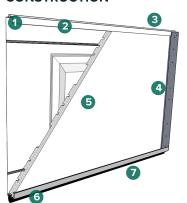
EXTERIOR 1 3 INTERIOR

1.0 MIL PAINT SYSTEM

Includes .25 mil rust inhibiting primer and .75 mil exterior top coat that resists fading and chalking, while providing consistent color from panel to panel and more durability.

- Paint .75 MIL
- 2 Primer - .25 MIL
- 3 Steel
- 4 Primer - .2 MIL
- Paint .3 MIL 5

CONSTRUCTION



- Tongue and groove meeting rails
- 2 Hemmed interior rails
- 3 2" thick section
- 19 gauge hot dipped galvanized steel stiles
- CFC free expanded polystyrene insulation with vinyl backing (standard on 511)
- Replaceable U-Type vinyl bottom weatherstrip
- Extruded aluminum weatherstrip

*This image is showing 511









